

SENSiQ[®] Secure Mount SSM and SENSiQ[®] Elastomer Mount SEM

Accessories for load cell mount

- Heat insulation plates
- Weld-on plates
- Dimensionally compatible with mounts SSM and SEM
- Heat insulation plates protect the load cells and extend the application range
- Weld-on plates simplify installation
- Can also be used for height leveling

Application

Heat insulation plates prevent heat transfer from a load carrier, e.g. a hot hopper, to the load cells via the mount elements.

In this way, errors of measurements caused by inadmissibly high temperatures or thermal gradients can be prevented.

The load cell's application range is extended.

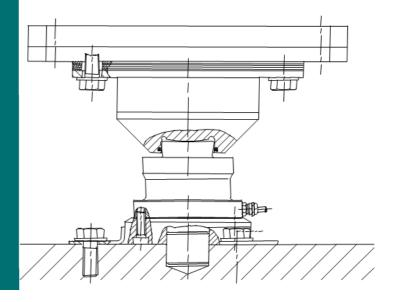
Weld-on plates simplify installation of the load cell mounts. There is no necessity to make precise fastening borings above and below the mount or to correct them during installation.

Weld-on plates can also be used for height leveling, e.g. when retrofitting.

Heat insulation and weld-on plates can be combined.

Construction

Heat insulation plates consist of several layers of insulating material which are separated by thin steel plates to improve



load distribution. The predefined packs extend the load cells' application temperature range to 150 °C.

Heat insulation plates with different dimensions are also available on request for different ambient condi-tions.

The weld-on plates are designed thus that they can be combined with both SENSiQ Secure Mount SSM and SENSiQ Elastomer Mount SEM.

Function

The heat insulation plates installed above the mount prevent heat con-duction from the load carrier into the load cells via the load reception elements.

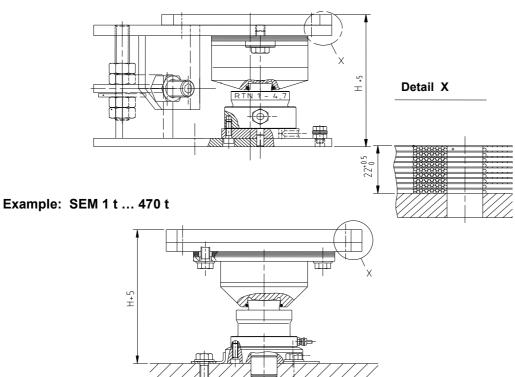
On the one hand, inadmissibly high temperatures which might in the worst case cause permanent dam-age to the load cell are kept away from the load cell and on the other, temperature gradients at the load cell are avoided which may impair accuracy.

Nominal and service temperature ranges of the load cells are thus extended.



Standard variants of heat insulation plates

Example: SSM 1 t ... 4.7 t



Technical Data

Туре	Material of metal parts	Height	Overall height H + 5	Material number
SEM 1 t 4.7 t	1.4301	34	132	D733119.01
SEM 10 t 22 t	1.4301	34	164	D733119.02
SEM 33 t	S235, galvanised	34	202	D733119.03
SEM 47 t	S235, galvanised	62	260	V081425.B01
SEM 68 t	S235, galvanised	72	292	V081425.B02
SEM 100 t	S235, galvanised	82	321	V081425.B03
SEM 150 t	S235, galvanised	97	417	V081425.B04
SEM 220 t	S235, galvanised	112	485	V081425.B05
SEM 330 t	S235, galvanised	132	559	V081425.B06
SEM 470 t	S235, galvanised	157	677	V081425.B07
SSM 1 t 4.7 t	1.4301	22	138	V020696.B01
SSM 10 t 22 t	1.4301	22	172	V020696.B02
SSM 33 t	S235, galvanised	22	214	V020696.B05
SSM 47 t	S235, galvanised	52	305	V024275.B01

Heat insulation plates are as a rule installed above the bearings.

Heat insulation plates for SSM >47 t are available upon request. But then the horizontal load capacity and lifting force is reduced.

Attention: Thermal insulation boards may only be used in the explosion-protected area only in Zone 2/21/22 without restriction. For zone 1 the declaration of conformity must be observed.



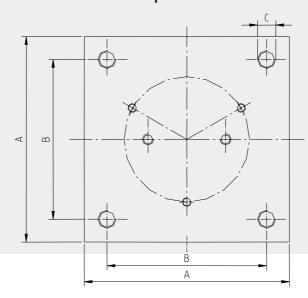
Temperature range

- Up to a container temperature of 80 °C, heat insulation plates are not necessary.
- The setup shown with single heat insulation is suitable for temperature of up to 150 °C.
- At higher temperatures special solutions are available upon request.

Notice

Load transmission must be without force bypass over the entire temperature range.

This means: Limit stops and lift-off protection must have sufficient play despite thermal expansion.



Standard variants of the weld-on plates

Technical Data

Туре	Material	Height	Α	В	С	Material number
SEM / SSM 1 t 4.7 t	1.4301	15	140	100	M 12	D733120.06
SEM / SSM 1 t 4.7 t	S235, galvanised	15	140	100	M 12	D733120.01
SEM / SSM 10 t 22 t	1.4301	20	180	140	M 16	D733120.04
SEM / SSM 10 t 22 t	S235, galvanised	20	180	140	M 16	D733120.02
SEM / SSM 33 t	S235, galvanised	25	240	200	M 20	D733120.03

In combination with SSM, the weld-on plates can be used above and below the mount. With elastomer mounts SEM this can only be done in the load area of 1 t ... 4.7 t.

With SEM mounts of 10 t and up, weld-on plates can only be used above the mount; if necessary the elastomer at the bottom is welded directly.

It is recommended that weld-on plates with 10 mm fillet weld to the connection structure.

Designs for other nominal loads or with different thickness are available on request.



Schenck Process Europe GmbH Pallaswiesenstr. 100 64293 Darmstadt, Germany T: +49 61 51-15 31 0 F: +49 61 51-15 31 66 sales-eu@schenckprocess.com



https://www.schenckprocess.com/contact

4/4